## Presentation to LFN Developer & Testing Forum

# Network Slicing Security Enhancement Security Call Data Records (SCDR)

17-18 November 2022, Seattle, WA.

David Armbrust – MITRE darmbrust@mitre.org

This technical data deliverable was developed using contract funds under Basic Contract No. W56KGU-18-D-0004



## Agenda ~25 min presentation with 5 min Q&A/feedback

- Defining SCDR
  - Overview
  - Security roles of DCAE, NWDAF, and SCDR Differentiated Security Focus in network slicing
  - Security Call Data Record Desired artifacts
- "Operationalizing" SCDR
  - Compatible with 3GPP specifications and architecture
  - Roles of Carriers and CSPs in SCDR generation & delivery
  - Roles of Enterprise networks using analytics for visibility and anomalous NS behavior detection
- Demonstration: proof-of-concept SCDR use case location anomaly detection
- Summary of benefits

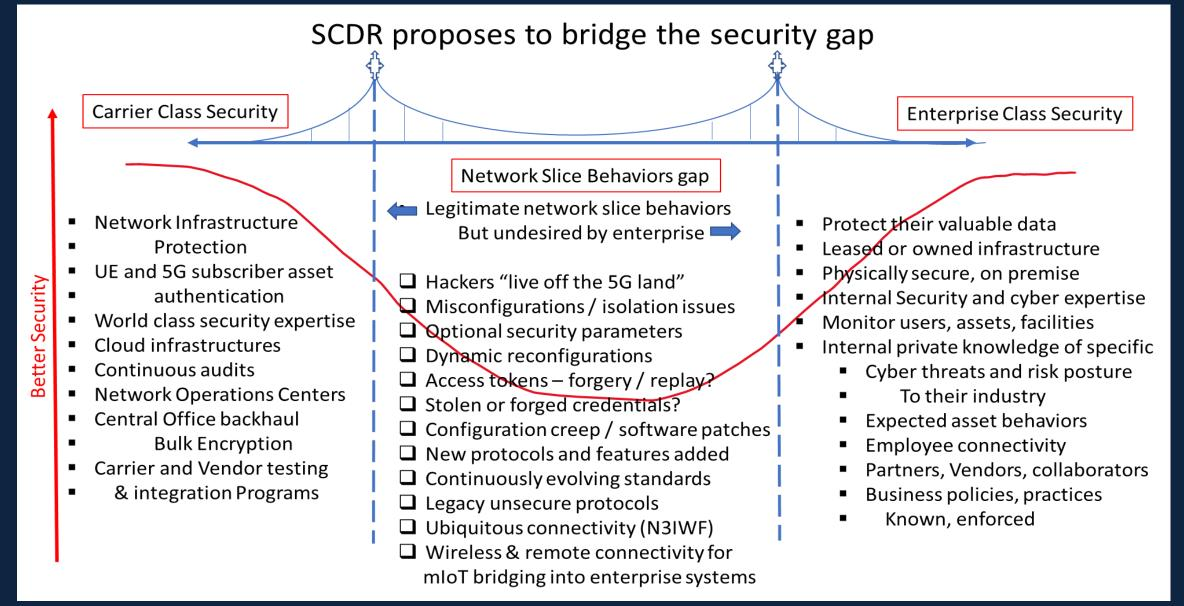


#### **SCDR Overview**

- 5G Network Slicing (NS) will be a key enabler for companies and enterprise verticals.
- Therefore, Network Slice enterprise Consumers (NSC) will demand security visibility and operational transparency for every NS instantiation.
- Enhanced security for enterprise verticals (ex. financial, manufacturing, government, etc.) can be achieved by combining operational *data from network slices* and *knowledge from the enterprise*.
- MNOs cannot access internal enterprise knowledge to use this information in MNO security analytics; however, the enterprise can and should receive evidence about the MNO's security posture and operations concerning their purchased network slice instantiation.
- Security Call Data Record (SCDR) is a framework to make this MNO and CSP end-to-end data available and make possible the detection of nuanced and advanced persistent threats using tailored enterprise analytics for assessing their own network slice behaviors.
- This presentation will describe the SCDR framework and show a recorded video demonstration.
  - The use case will focus on the artifacts of an enterprise's UE 5G NS attachment, used to join a network slice from MNO authorized but suspicious 5G connection locations. The analytics will expose anomalous connectivity in the network slice, inconsistent with enterprise knowledge, indicating malicious activity from potentially stolen credentials.



#### **SCDR Motivation**



## Security roles in 5G

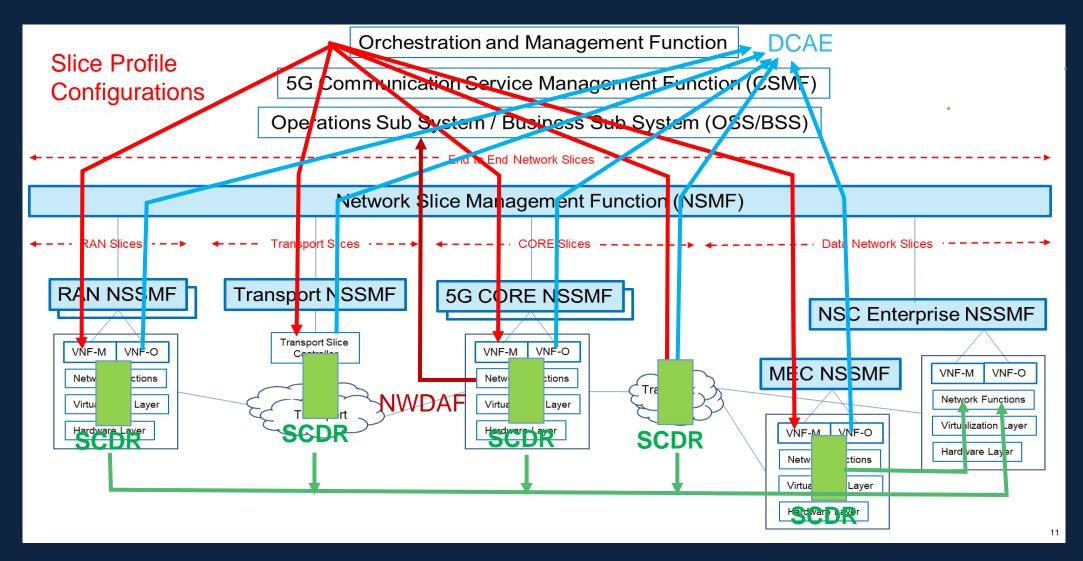
5G Network Slice Provider - Orchestration, Administration, & Management of Network Slices (Ex. ONAP & DCAE)

5G COREs artifact collection, centralization, and security analytics processing for the PLMNs and MNOs (NWDAF)

Proposed: End-to-end Network Slicing behavior artifact collection for Enterprise Consumer (SCDR)



## Security focus of DCAE, NWDAF, and SCDR





## SCDR security context – record details (preliminary)

Subscriber Network Slice Profile configurations →

PLMNs and CSPs Software Bill of Materials (SBOMs) →


PLMNs and CSPs – Security Posture / Versions / Patch History →

Network Slice UE Connection attributes, etc. →
Admitted connections
Dynamic Changes to configurations

CSP detected Network Slice security anomalies →

Network slice operational measurements and statistics →

Customization - TBD selected attributes → specific to subscriber's cyber threats



## "Operationalizing" SCDR



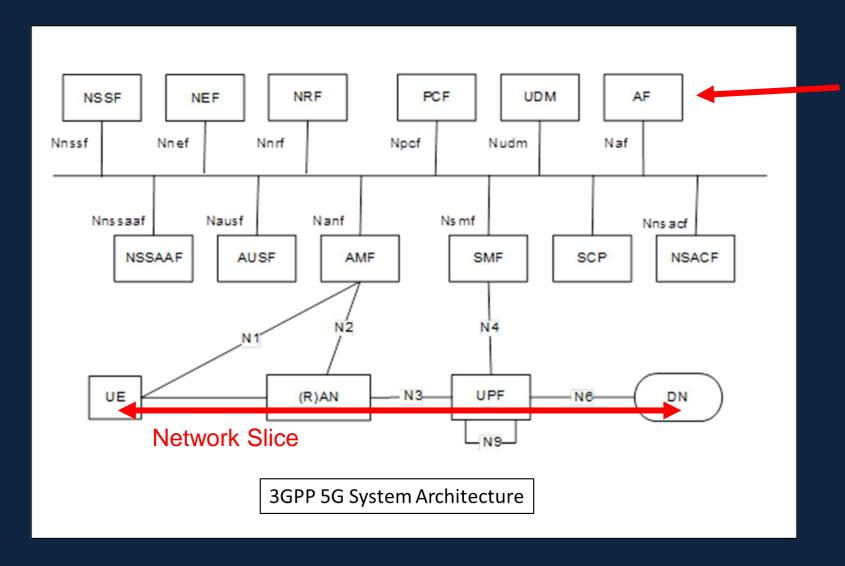
## **SCDR Operational framework**

#### Three components needed for realization:

- SCDR-Application Function Interfaces with 3GPP compliant VNFs to programmatically extract artifacts through APIs and records artifacts in a file on each CSP
- 2. Subscriber's H-PLMN receives and aggregates all SCDRs from all CSPs involved in NS
  - H-PLMN is an industry trusted intermediary, with authority, to enforce standards compliance
  - SCDR can be Monetized at:
    - Termination of a routine / uneventful active NS
    - Timed intervals ex. Smart warehouse / hospital mIoT security augmentation (ex. every hour)
    - Immediately after detected high risk security event VMs crash, SLA violated, etc.
- 3. Subscriber uses SCDRs for security visibility and operational transparency into their NS using their tailored security analytics and enterprise knowledge.



## SCDR compatible with 3GPP architecture & standards

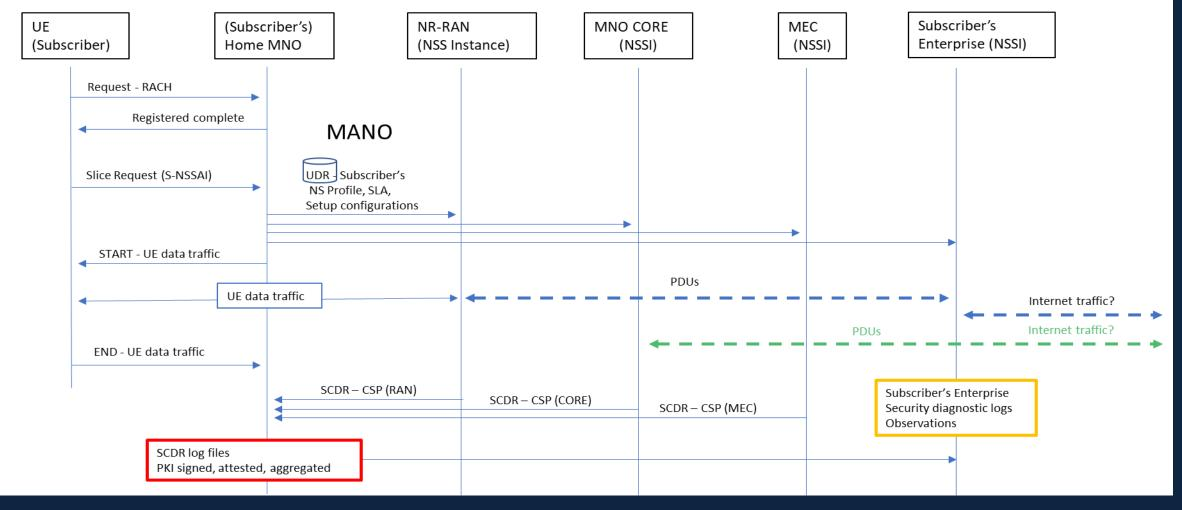


#### SCDR-AF

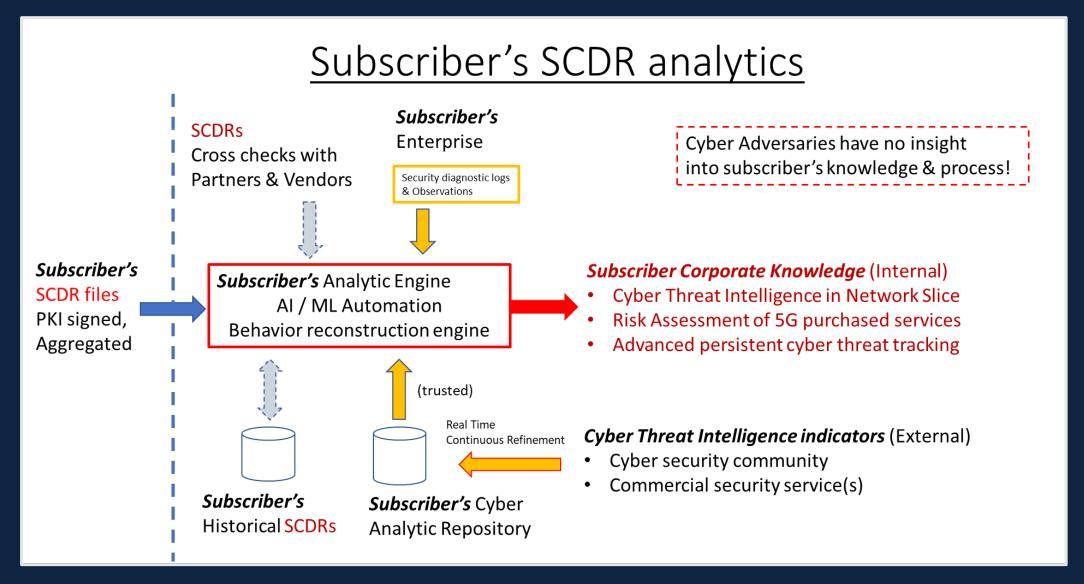
3GPP compliant structure with all the rights, privileges, and policies of the infrastructure VNFs and Application Function NFs that operate on, or have access to, the subscriber's Network Slice.



## Network Slice subnets: Communications Service providers (CSPs) & SCDRs



## Subscriber's Enterprise Security Operations Center (SOC)



## SCDR demo video using

### **UERANSIM** and **OPEN5GS** simulators



#### Demo sequence



Registration, authentication, network slice attachment



Four legitimate callers connect into their network slice, one caller leaves (Absent caller's stolen credentials used to connect from anomalous location)

Two independent SCDR records are provided to the enterprise



Enterprise analytics detect an anomaly using the combined SCDRs, public, and private information, and cyber threat intelligence

(leverage UE registration events – extract {timestamp, location, Cell\_ID, gNB\_ID, SUPI, NS\_ID, NCGI)



## Play demo video



Video Removed due to size



## Summary



## Significance of SCDR video

- Demonstrate that SCDR concept is feasible
- Demonstrate the value of combined domain knowledge
- SCDR has a 3GPP compliant architecture and leverages existing specifications
- SCDR can be implemented in mature simulators and ported to real testbeds
- Enterprise analytics can greatly enhance security visibility and operational transparency in their network slices
- Tailored analytics focus security on highest risk activities for enterprise verticals and standardize collaboration in security coalitions among partners in vertical industries or military networks



## **Key benefits of SCDR framework**

Enterprise verticals can use information exposed by multi-domain SCDR records to enhance their security by identifying suspicious behavior in their network slice.

- Cross Correlating artifacts from different CSPs' SCDRs exposes inconsistencies across the end-to-end Network slice.
- Correlating Enterprise private facts & knowledge against current artifacts in SCDRs utilizes
  dynamic information not publicity available nor predictable limiting malicious options
- Historical SCDRs allows tracking NS Configuration changes over time
- Enterprise partners can provide SCDRs enabling a stronger security collective among enterprise verticals, partners, vendors, and their customers
- Mutual security benefit for Carriers, MNOs, CSPs, with Enterprise consumers. Together combining each domains unique knowledge to detect and track nuanced malicious behaviors and persistent threats in network slices.



## Proof-of-concepts – additional use cases

- SCDR enables enhanced security visibility and operational transparency for the enterprise vertical NS consumer.
- If interested, reach out and help us make SCDR a reality.

```
---- Contact: scdr-list@mitre.org ----
```

- √ 5G enterprise asset(s) detect geographic <u>location</u> inconsistencies?
- □ 5G distributed protocols detect anomalous <u>latency</u> issues connection via TOR, MITM?
- ☐ 5G NS <u>Isolation</u> issues VNF infrastructure access, NS crosstalk access, access tokens?
- ☐ 5G CSP possible NS <u>routing and connections</u> manipulation issues, data exfiltration?
- □ 5G protocol <u>race conditions</u> on a distributed network temporary open connections?



## **Questions? or Comments!**

scdr-list@mitre.org



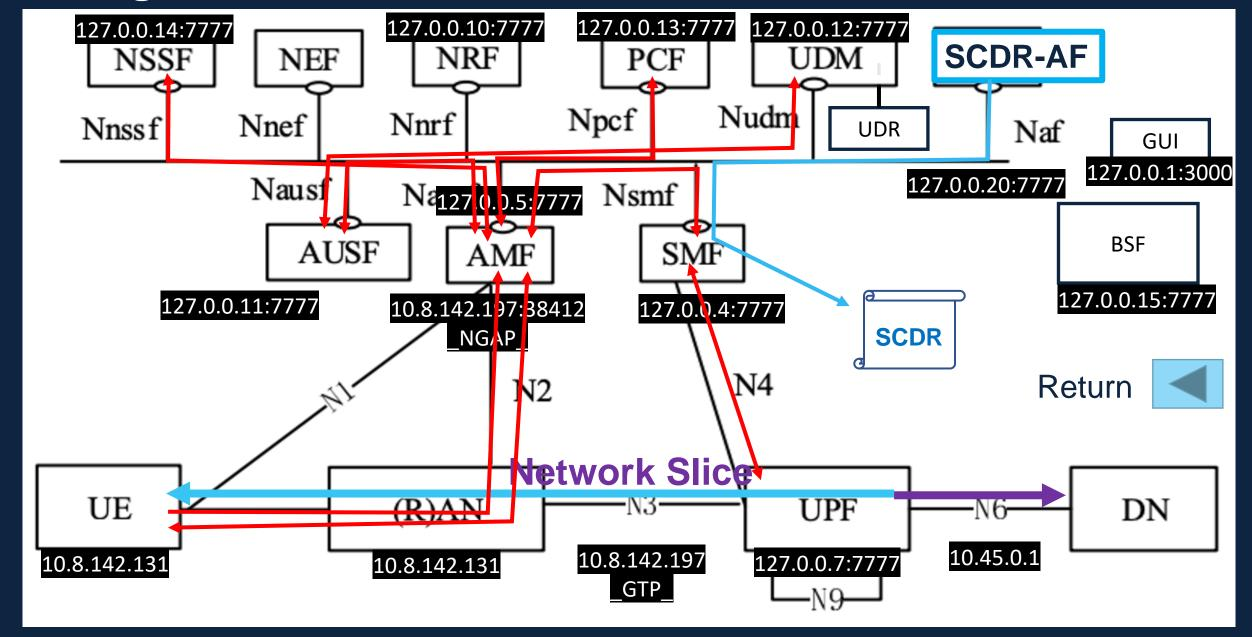
## --- Back up ---

# Animation Slides and Simulator Config artifacts



# Click to start

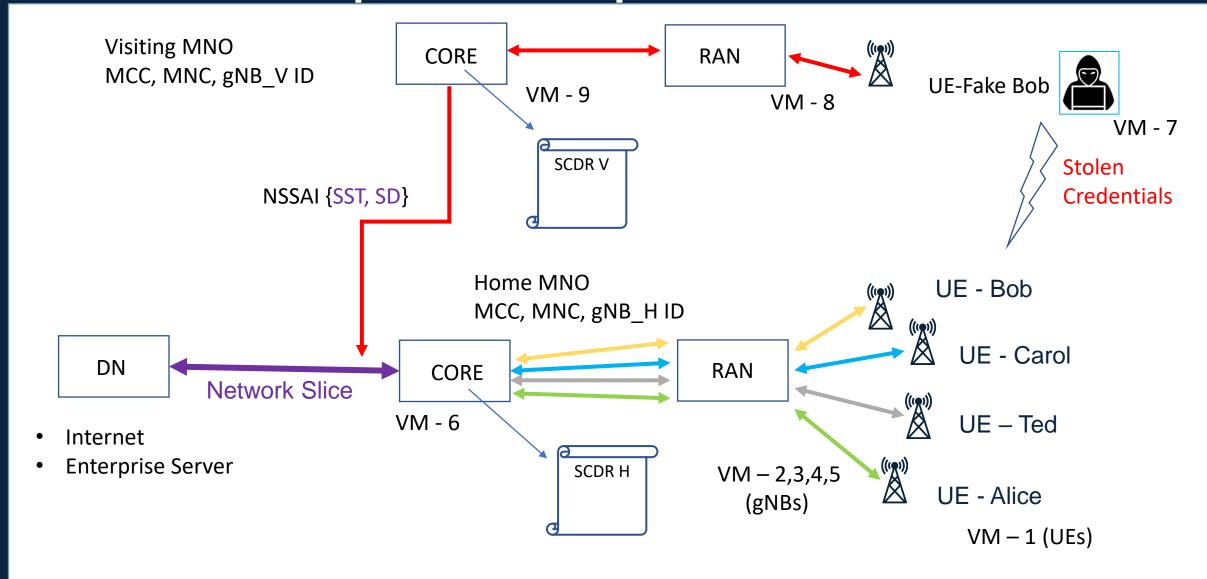
## UE registration, network slice admission to DN connection



# Click to start

### Simulation setup – demo sequence

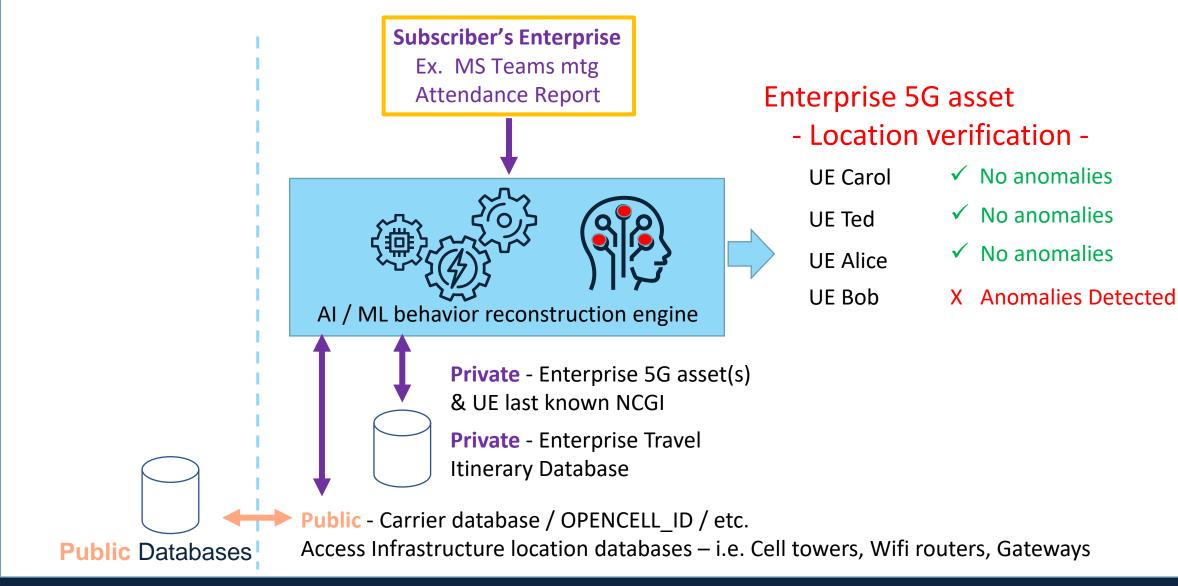




# Click to start

### Enterprise consumer – tailored analytics





## **Modified Simulator Configuration Files**

Open5GS

```
amf:
    sbi:
      - addr: 127.0.0.5
        port: 7777
    ngap:
      - addr: 10.8.142.197
    guami:
      - plmn_id:
          mcc: 311
          mnc: 480
        amf_id:
          region: 2
          set: 1
    tai:
      - plmn_id:
          mcc: 311
          mnc: 480
        tac: [14850,27147,26122,29959]
    plmn_support:
        plmn_id:
          mcc: 311
          mnc: 480
        s_nssai:
          - sst: 1
            sd: 1
```

#### UERANSIM

```
# IMSI number of the UF IMSI = [MCC|MNC|MSISDN] (In total 15 digits)
supi: 'imsi-311480000000001'
# Mobile Country Code value of HPLMN
mcc: '311'
# Mobile Network Code value of HPLMN (2 or 3 digits)
mnc: '480'
# Permanent subscription key
key: '465B5CE8B199B49FAA5F0A2EE238A6BC'
# Operator code (OP or OPC) of the UE
op: 'E8ED289DEBA952E4283B54E88E6183CA'
# List of aNB IP addresses for Radio Link Simulation
anbSearchList:
  - 10.8.33.15
# Configured NSSAI for this UE by HPLMN
configured-nssai:
  - sst: 1
    sd: 1
```

```
mcc: '311'  # Mobile Country Code value
mnc: '480'  # Mobile Network Code value (2 or 3 digits)

nci: '0x5768D0C'  # NR Cell Identity (36-bit)
idLength: 32  # NR gNB ID length in bits [22...32]
tac: 14850  # Tracking Area Code

# List of AMF address information
amfConfigs:
- address: 10.8.142.197
port: 38412
```

