

The Methods and Implementation of UUI Frontend Architecture

Shen Tao Xu Ran

15th Jan, 2020

Overview

- The frontend architecture methods applied in UUI
- The frontend architecture implementation of UUI
- The presentation of the frontend structure of UUI and the conclusion and suggestion of frontend architecture best practice



The Frontend Architecture Methods Applied in UUI

Reasonable Project Structure

- A reasonable project structure can
 - Avoid the messy structure when there is lots of business files and make it easier to find the particular parts of codes and improve the development speed
 - Segregate the business and functional codes such as data model and http request methods to make the program '**safer**'
- A reasonable project structure should:
 - Take care of the project technology stack
 - Take care of the features of specific business



Component-based Architecture

- Common sense of modern framework
- Framework like Angular is already component-based
 - For a mature program, we need a more careful architecture. We have to extract the public components and make them easier to reuse.



Frontend and Backend Separation

- This is the essential part of modern frontend development which includes advantages such as faster development and modularity.
- Thanks to Angular, the separate frontend and backend is already in embryo.
- For a modern frontend project, we have to support more capabilities to adapt the requirement of swift and separate development. Such as: *running individually, mocking interface* and *deploying independently*.

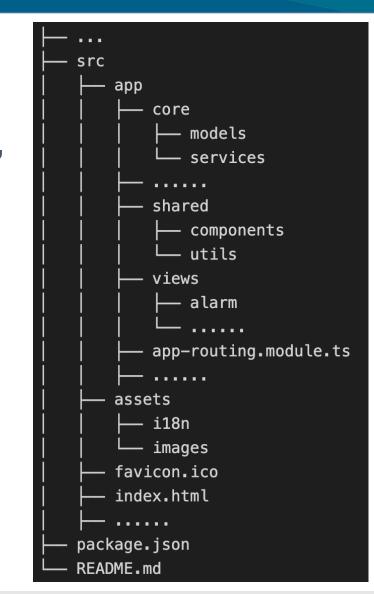




The Frontend Architecture Implementation of UUI

Reasonable Project Structure

- We refer to many articles and high-star Angular projects in Github. According to those best practices and the actual condition of our business, we build our project as the image:
- The core parts of our architecture are the core, shared and views folders
 - The *core* folder is the container of the core functional codes for the whole project such data models and http request methods.
 - The *shared* folder is the container for all the public components.
 - The *views* folder is the container of the business components which is the main part of development.





Component-based Architecture - overview

- To apply this method, we extract the components from the original codes and make the business codes more 'pure'.
 - We extract the *dumb* components which are just responsible for presenting something to the DOM
 - We don't extract those components that are responsible for keeping track of state and caring about how the program works which are called *smart* components
 - Things will be different if other framework such as *react* is used, and we just take advantage of Angular.



Component-based Architecture - Pie Component

<div

echarts
[initOpts]="initOpts"
[options]="barOption"
[merge]="updateOption"
(chartInit)="chartInit(\$event)"

Bar Chart </div>

ngOnInit() {

this.initOpts = {
 renderer: 'canvas',
 height: this.initData.height,
 width: this.initData.width,

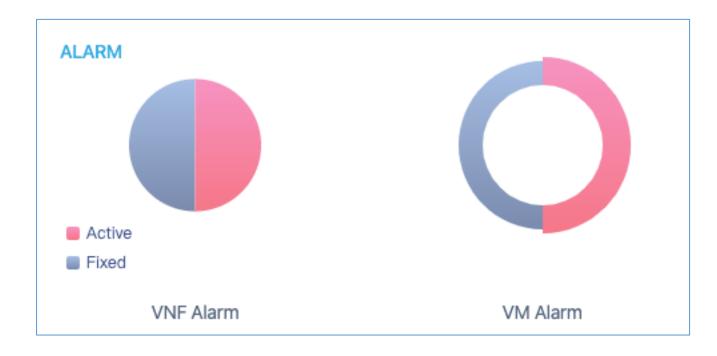
};

this.barOption = {
 tooltip: this.initData.option.tooltip,
 grid: this.initData.option.grid,

xAxis: this.initData.option.xAxis, yAxis: this.initData.option.yAxis, series: this.initData.option.series

<app-pie [initData]="alarmChartInit" [chartData]="alarmChartData"></app-pie>







THELINUX FOUNDATION

Frontend and Backend Separation – mock data

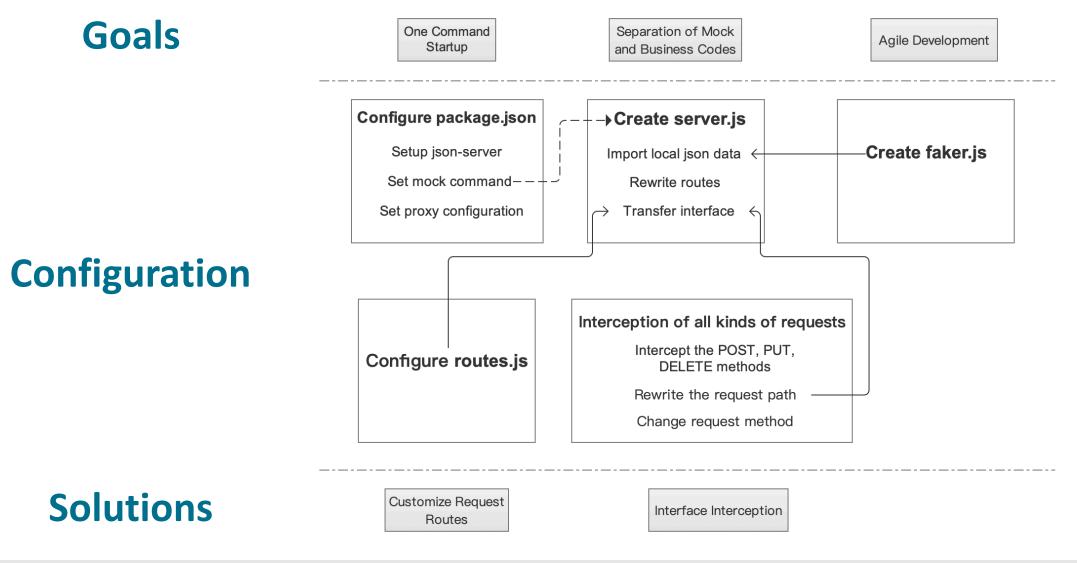
• The goal of mock data scheme:

- Build the 'one command start' system to start the project in mock environment
- Separate the business codes and the mock data codes to make the mock data module an independent one
- Swift development
- Difficulties:
 - Some original API paths consist of variable which makes it impossible to be mocked by the local data files
 - The RESTful standard allows one single API path to hold several different request methods: POST, GET, DELETE, PUT
- Solutions:
 - Use the 'rewrite' middleware to rewrite specific API paths
 - Create the 'routes.js' file to list the API paths which need to be rewrote
 - Use the interface interception system to transfer all kinds of request to GET method



Frontend and Backend Separation – mock data

THELINUX FOUNDATION





Frontend and Backend Separation – mock data

routes.js	<pre>"/uui-lcm/customers/:customer/service-subscriptions": "/serviceType", "/uui-lcm/serviceNumByServiceType/:customer": "/CustomersColumn",</pre>					
package.json	<pre>"mockproxy": "ng serveproxy-config localproxy.conf.json", "mockconfig": "node ./src/app/mock/server.jsport 3002", "mock": "npm run mockconfig npm run mockproxy",</pre>					
<pre>server.post(`\${baseUrl}/*`, (n</pre>	<pre>lace(baseUrl, ""); fprefix}`; id: n, name: faker.name.findName(), phone: faker.phone.phoneNumber(), address: faker.address.streetAddress(), lace(baseUrl, ""); avatar: faker.internet.avatar()</pre>					

server.js – data interception



THELINUX FOUNDATION



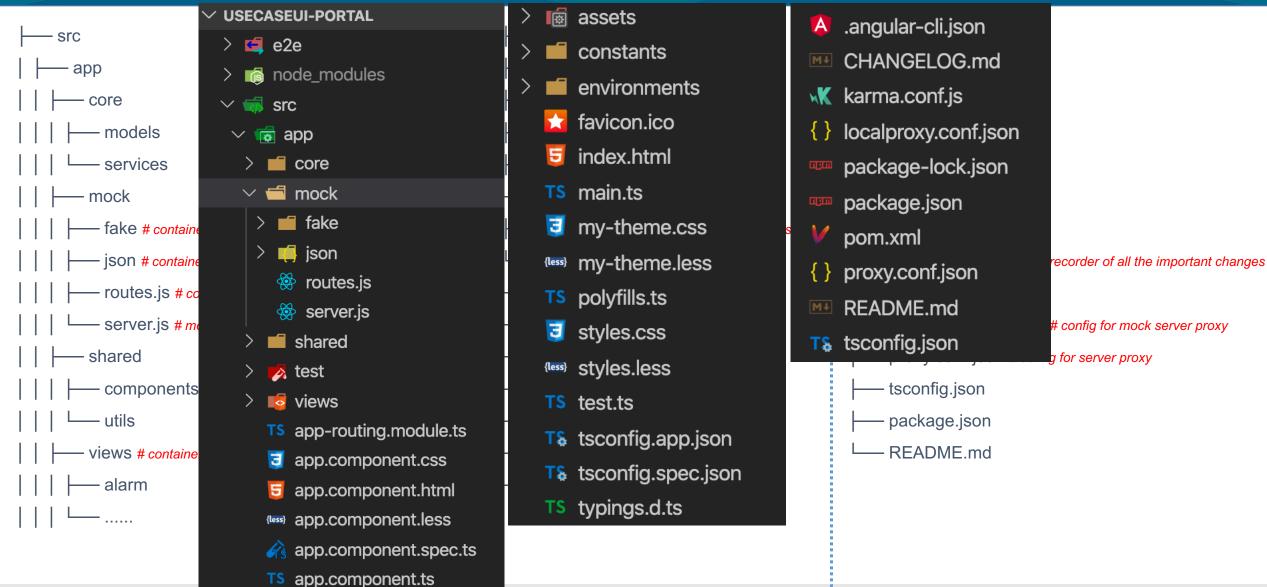
• We have recorded the work about how we build up the mock scheme in detail. Click this <u>wiki</u> if you are interested.





The Presentation of the Frontend Structure of UUI and the Conclusion and Suggestion of Frontend Architecture

The Presentation of The Frontend Architecture of UUI - Project Structure



THELINUX FO

TS app.module.ts



The Presentation of The Frontend Architecture of UUI – use case in Frankfurt Release

- To support the use cases of 5G Slicing business, we develop CSMF and NSMF portal to provide customers and operators with functions such as creating service, activing/de-activing/terminating slicing and monitoring service.
 - CSMF is a portal that provides service for customers. So we have developed a new system to support functions such as creating orders, managing slicing order, managing slicing business and monitoring slicing business
 - NSMF is a portal that provides service for operators. Since the original UUI project aims to provide service to the network operators, we merge NSMF portal into the original system.



oG Slicing Market	Home Slicing Busir	ness Order Slicing Order	Management Slicing Business	Management Slicing Business Monito	r 兴 xuran [中文
me > Slicing Business Order > Create	e Slicing Business Order				
Create Slicing Busines	ss Order				
* Slicing Business Name :			* Max Number of UEs:		
* Data Rate Downlink (Mbps) :			* Latency :		
* Data Rate Uplink (Mbps) :			* Resource Sharing Level:	Shared One-shared	
* Mobility :	Stationary		* Use Interval (Month) :		
* Area:	Province	City	V District	∨ Street ∨	+
		Car	Submit		

	Use case ui
Detail	
	A Home
Related Slicing Business L	ஆ. Customer
	Services Ý
Service Instance Id	A Package Management
23edd22b-a0b2-449f-be8	🕥 Network Topology
	Q Monitor
23edd22b-a0b2-449f-be8	5G Slicing
23600220-8002-4451-066	
Related Slicing NSSI List :	
Service Instance Id	
NSSI-C-001-HDBNJ-NSSI	
NSSI-C-001-HDBNJ-NSSI	(
46da8cf8-0878-48ac-	

1

å

H

Å

 \otimes

 \odot

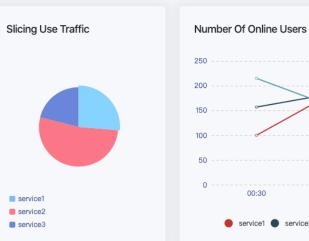
Slicing business Monitor

Select Time

service1 service2

service3

23edd22b-a0b2-449f-be87-d094159b9275





Service Instance Id	Service Instance Name	Service Type	S-NSSAI	Status
23edd22b-a0b2-449f-be87-d094159b9265	slicing-01-eMBB	eMMB	1-010101	activated
23edd22b-a0b2-449f-be87-d094159b9266	slicing-01-eMBB	eMMB	1-010101	activated
23edd22b-a0b2-449f-be87-d094159b9267	slicing-01-eMBB	eMMB	1-010101	activated
23edd22b-a0b2-449f-be87-d094159b9270	slicing-01-eMBB	eMMB	1-010101	activated
23edd22b-a0b2-449f-be87-d094159b9271	slicing-01-eMBB	eMMB	1-010101	deactivated
23edd22b-a0b2-449f-be87-d094159b9272	slicing-01-eMBB	eMMB	1-010101	deactivated
23edd22b-a0b2-449f-be87-d094159b9273	slicing-01-eMBB	eMMB	1-010101	deactivated
23edd22b-a0b2-449f-be87-d094159b9274	slicing-01-eMBB	eMMB	1-010101	activated

slicing-01-eMBB

1-010101

deactivated

eMMB

01:04

Detail)etail

)etail

)etail

 \times

19

The Conclusion and Suggestion of Frontend Architecture

• reasonable project structure

- Build reasonable project structure to make the project safer, clear and easy to develop
- component-based architecture
 - Angular is component-based and most all the components can be created by Angular-cli
 - Dumb component can be used in Angular framework to avoid useless work and make the structure more clear
- frontend and backend separation
 - Mock data scheme which we have built has made the frontend project totally divided from the backend and once both sides have decided the data structure, the frontend can develop without the data support of backend which is the true meaning of frontend and backend separation





Thanks